
How To Play Pickleball: The Complete Guide From A To Z: Illustrated Stroke Techniques And Winning Strategies

In a world where information is constantly bombarding us from all sides, it is more important than ever to be able to find the answers to our questions quickly and easily. One of the best ways to do this is to use a search engine like Google. However, simply typing a few words into a search bar is not always enough to get the results you want. That's where "how to" and "why" questions come in.

"How to" and "why" questions are specific types of questions that can help you get more targeted results from your searches. "How to" questions are used to ask for instructions on how to do something, while "why" questions are used to ask for the reasons behind something. Both types of questions can be very helpful in finding the information you need.

How to Use "How To" and "Why" Questions

When you are searching for information online, it is important to use specific keywords and phrases in your queries. This will help you get more relevant results and avoid getting bogged down in irrelevant information.



How to Play Pickleball: The Complete Guide from A to Z: Illustrated Stroke Techniques and Winning Strategies

by Joe Baker

Text-to-Speech

★ ★ ★ ★ ★ 4.7 out of 5
Language : English
File size : 3738 KB

: Enabled

Screen Reader : Supported
Enhanced typesetting : Enabled
Word Wise : Enabled
Print length : 310 pages
Lending : Enabled



For example, if you are looking for instructions on how to bake a cake, you would type something like "how to bake a cake" into the search bar. This would return a list of results that contain instructions on how to make a cake.

If you are looking for information on why the sky is blue, you would type something like "why is the sky blue" into the search bar. This would return a list of results that contain information on the scientific reasons why the sky appears blue.

Benefits of Using "How To" and "Why" Questions

There are a number of benefits to using "how to" and "why" questions when searching for information online. These benefits include:

- More specific results: By using specific keywords and phrases in your queries, you can get more targeted results from your searches.
 This will help you find the information you need more quickly and easily.
- Less irrelevant information: When you use "how to" and "why" questions, you are less likely to get bogged down in irrelevant

information. This is because search engines will return results that are directly related to your query.

• More comprehensive information: "How to" and "why" questions can help you get more comprehensive information on the topic you are searching for. This is because search engines will return results that cover all aspects of the topic.


"How to" and "why" questions are powerful tools that can help you get the information you need quickly and easily. By using these types of questions, you can get more specific results, less irrelevant information, and more comprehensive information. So next time you are searching for information online, be sure to use "how to" and "why" questions to get the best results.

Additional Tips for Using "How To" and "Why" Questions

Here are a few additional tips for using "how to" and "why" questions when searching for information online:

- Use specific keywords and phrases. The more specific your query, the more targeted your results will be.
- Use quotation marks around your query. This will help you get results that contain the exact phrase you are searching for.
- Use different search engines. Not all search engines return the same results. Try using different search engines to get a wider range of results.
- **Be patient.** It may take some time to find the exact information you are looking for. Don't give up if you don't find what you need right away.

With a little practice, you will be able to use "how to" and "why" questions to find the information you need quickly and easily. So next time you have a question, don't hesitate to use these powerful tools.



How to Play Pickleball: The Complete Guide from A to Z: Illustrated Stroke Techniques and Winning Strategies

by Joe Baker


★ ★ ★ ★ ★ 4.7 out of 5 Language : English File size : 3738 KB Text-to-Speech : Enabled Screen Reader : Supported Enhanced typesetting: Enabled Word Wise : Enabled Print length : 310 pages Lending : Enabled





Studying for Your Policing Degree: Critical Study Skills You Need to Succeed

Pursuing a policing degree is a commendable step towards a fulfilling career in law enforcement. However, to excel in this demanding field, it is imperative...



Heal Your Heart, Build Trust, & Better Connections To Deepen Your Bond

In this article, we will cover tips on how to heal your heart, build trust, and better connections to deepen your bond. Heal Your Heart If...