
School Social Work: Practice Policy And Research

School social work (SSW) is a specialized field of social work practice that provides comprehensive support to students within the educational setting. Through a holistic approach, school social workers address the multidimensional needs of students, families, and school communities to promote academic success, social-emotional well-being, and overall development. This article explores the intricate relationship between SSW practice, policy, and research, emphasizing how they intertwine to inform evidence-based interventions and advocate for equitable educational outcomes for all students.

School Social Work Practice

1. Role and Responsibilities

School social workers serve as essential members of the educational team, collaborating with teachers, administrators, parents, and other professionals to address students' needs. Their primary roles include:



School Social Work: Practice, Policy, and Research

by Michael S. Kelly A out of 5 Language : English File size : 6976 KB Text-to-Speech : Enabled Screen Reader : Supported Enhanced typesetting : Enabled





- Case Management: Providing individualized support to students facing academic, behavioral, or social-emotional challenges, coordinating resources, and developing intervention plans.
- Direct Services: Offering counseling, crisis intervention, and other therapeutic services to students experiencing mental health issues, trauma, or other stressors.
- Group Work and Prevention: Facilitating group sessions to promote social skills, reduce problem behaviors, and foster positive school climates.

2. Core Values and Principles

SSW practice is guided by core values that prioritize equity, access, and the well-being of all students. These principles include:

- Student-Centered Approach: Placing the needs and perspectives of students at the forefront of all interventions.
- Collaboration: Working in partnership with families, educators, and community agencies to provide comprehensive support.
- Cultural Sensitivity: Understanding and respecting the diverse backgrounds and experiences of students and families.

 Confidentiality and Privacy: Maintaining ethical standards and ensuring the confidentiality of student information.

School Social Work Policy

1. Legislative and Regulatory Framework

SSW policy establishes guidelines and standards for the practice of school social work. State and federal policies, such as the Individuals with Disabilities Education Act (IDEA) and the Every Student Succeeds Act (ESSA), define the role of school social workers in providing support to students with disabilities and at-risk youth.

2. Funding and Resource Allocation

Policy decisions also impact funding and resource allocation for SSW services. Adequate funding is crucial for providing high-quality support and expanding access to students in need.

School Social Work Research

1. Evidence-Based Practice

Research plays a pivotal role in informing SSW practice. By conducting rigorous research, school social workers can evaluate the effectiveness of interventions, identify emerging needs, and develop evidence-based practices that improve student outcomes.

2. Collaboration with Researchers

School social workers often collaborate with researchers from universities and other research institutions to design and implement research studies. This collaboration bridges the gap between practice and research, ensuring that research findings are directly applicable to the field.

Interplay of Practice, Policy, and Research

1. Practice Informs Policy

The experiences and insights gained through SSW practice can inform policy decisions. By identifying unmet needs and advocating for evidencebased interventions, school social workers can contribute to the development of policies that improve student well-being.

2. Policy Guides Practice

Policy frameworks shape the implementation of SSW practice. Standards established through legislation and regulations provide guidance on ethical conduct, case management protocols, and data collection.

3. Research Informs Practice and Policy

Research findings provide empirical evidence to support the effectiveness of SSW interventions and inform policy decisions. By evaluating the impact of programs and services, school social workers can advocate for evidence-based practices that maximize student outcomes.

4. Collaboration for Innovation

The collaboration between practice, policy, and research fosters innovation and the development of cutting-edge interventions. By working together, school social workers, policymakers, and researchers can create comprehensive solutions to address the evolving needs of students.


School social work practice, policy, and research are inextricably linked, forming a dynamic ecosystem that informs decision-making, supports evidence-based interventions, and promotes equitable educational outcomes for all students. As the field continues to evolve, the interplay between these three elements will be crucial for ensuring that school social workers remain at the forefront of providing comprehensive support to students and contributing to their overall well-being and academic success.



School Social Work: Practice, Policy, and Research


by Michael S. Kelly	
🚖 🚖 🚖 🚖 👍 out of 5	
Language	: English
File size	: 6976 KB
Text-to-Speech	: Enabled
Screen Reader	: Supported
Enhanced typesetting : Enabled	
Word Wise	: Enabled
Print length	: 1242 pages
Lending	: Enabled





Studying for Your Policing Degree: Critical Study Skills You Need to Succeed

Pursuing a policing degree is a commendable step towards a fulfilling career in law enforcement. However, to excel in this demanding field, it is imperative...



Heal Your Heart, Build Trust, & Better Connections To Deepen Your Bond

In this article, we will cover tips on how to heal your heart, build trust, and better connections to deepen your bond. Heal Your Heart If...