
The Winning Doubles Pickleball Strategy: A Comprehensive Guide



At the Line Pickleball: The Winning Doubles Pickleball

Strategy by Joe Baker

🚖 🚖 🚖 🚖 4.7 out of 5	
Language	: English
File size	: 3574 KB
Text-to-Speech	: Enabled
Screen Reader	: Supported
Enhanced typesetting : Enabled	
Word Wise	: Enabled
Print length	: 161 pages
Lending	: Enabled



Pickleball, the exhilarating paddle sport that has taken the world by storm, is not just about individual skill but also about the art of teamwork. In doubles pickleball, two players team up to face off against another team of two, making strategy and communication crucial for success.

This comprehensive guide will provide you with an in-depth understanding of the winning doubles pickleball strategy. We will delve into the key elements of teamwork, court positioning, shot selection, and tactics that will help you and your partner dominate the court.

Teamwork: The Cornerstone of Success

A successful doubles pickleball team is built on a foundation of strong teamwork. Communication is paramount, both on and off the court. Before the game, discuss your strengths and weaknesses as a team and develop a game plan that capitalizes on your abilities.

During the game, constant communication will help you avoid collisions, set up your partner for success, and adapt to the changing dynamics of the match. Use clear and concise signals to indicate your position, call out the ball, and communicate any changes in strategy.

- Establish clear roles: Decide who will take on the net position and who will cover the baseline. This will prevent confusion and ensure that both players are covering their designated areas effectively.
- Communicate effectively: Use verbal cues, hand gestures, or eye contact to let your partner know where you are and what you intend to do. Avoid using ambiguous language that could lead to misunderstandings.
- Support each other: Be there for your partner, both physically and emotionally. Cover for each other when needed, and offer encouragement and support throughout the game.

Court Positioning: Controlling the Game

Effective court positioning is essential for doubles pickleball. The goal is to control as much of the court as possible while maintaining a strong defensive position. The standard court formation involves one player at the net and the other at the baseline.

The Net Player:

 Control the net: The net player is responsible for controlling the area near the net, preventing the opponents from hitting winners or putting away easy shots.

- Cover the middle: The net player should stay in the center of the court, covering the area between the sidelines. This allows them to respond quickly to shots from either side.
- Communicate with the baseline player: The net player needs to communicate with the baseline player to adjust their position based on the trajectory of the ball.

The Baseline Player:

- Cover the backcourt: The baseline player is responsible for covering the area behind the net player, retrieving deep shots and covering the corners.
- Support the net player: The baseline player should be ready to provide backup if the net player is caught off guard or drawn out of position.
- Anticipate the ball: The baseline player needs to anticipate the trajectory of the ball and adjust their position accordingly to get into a good position for a return shot.

Shot Selection: Playing to Your Strengths

Intelligent shot selection is a key aspect of doubles pickleball strategy. The goal is to choose shots that capitalize on your strengths and exploit your opponents' weaknesses.

Effective Shots in Doubles:

 Dink: A soft, short shot that keeps the ball low and in play, forcing the opponents to react quickly.

- Lob: A high shot that clears the net and lands deep in the opponent's court, giving you time to recover and get into position.
- Drive: A powerful, flat shot that is used to put away shots or force the opponents to retreat.
- Volley: A quick, controlled shot that is hit before the ball bounces, often used to keep the opponents from getting into a good position.
- Overhead: A powerful shot that is hit overhead, often used to finish points or put pressure on the opponents.

When selecting shots, consider the following factors:

- Your opponents' strengths and weaknesses: Exploit their weaknesses by targeting specific areas of the court or using shots that they struggle with.
- The score and game situation: Adjust your shot selection based on whether you are ahead or behind, and what the match situation demands.
- Your own strengths: Play to your strengths by choosing shots that you are comfortable with and can execute effectively.

Tactics: Outsmarting Your Opponents

In addition to teamwork, court positioning, and shot selection, effective tactics are essential for winning in doubles pickleball.

 Poaching: When your partner is at the net, move into the no man's land area (the area between the baseline and the kitchen line) to poach any balls that your partner cannot reach.

- Third shot drop: After hitting two groundstrokes, consider dropping the third shot short to force your opponents to come forward, opening up the court for a drive or lob.
- Cross-court shots: Hit cross-court shots to keep the opponents moving and prevent them from getting into a comfortable position.
- Force errors: Aim your shots at your opponents' weaker areas and force them into making mistakes.
- Control the tempo: Dictate the pace of the game by varying your shot speed and placement, making it difficult for your opponents to adjust.

Advanced Strategies


Once you have mastered the basics of doubles pickleball strategy, you can start implementing more advanced tactics to gain an edge over your opponents.

- Stacking: Position both players on the same side of the court to create a double team and force the opponents to hit cross-court shots.
- Dump and run: Have the baseline player hit a soft shot over the net and then rush to the net, forcing the opponents to react quickly.
- Around the post: Have the net player hit a shot around the post to catch the opponents off guard.
- Zone defense: Divide the court into zones and assign each player to cover a specific area, ensuring that all parts of the court are covered.

Mastering the winning doubles pickleball strategy requires a combination of teamwork, court positioning, shot selection, and tactics. By understanding

the principles outlined in this guide and practicing them consistently, you and your partner can become a formidable force on the court.

Remember, communication, adaptability, and a relentless pursuit of improvement are key to success in doubles pickleball. Embrace these principles, and you will be well on your way to becoming a winning team.




At the Line Pickleball: The Winning Doubles Pickleball

Strategy by Joe Baker 🛨 🛨 🛨 🛨 🛨 4.7 out of 5 Language : English : 3574 KB File size Text-to-Speech : Enabled Screen Reader : Supported Enhanced typesetting : Enabled Word Wise : Enabled Print length : 161 pages : Enabled


Lending





Studying for Your Policing Degree: Critical Study Skills You Need to Succeed

Pursuing a policing degree is a commendable step towards a fulfilling career in law enforcement. However, to excel in this demanding field, it is imperative...



Heal Your Heart, Build Trust, & Better Connections To Deepen Your Bond

In this article, we will cover tips on how to heal your heart, build trust, and better connections to deepen your bond. Heal Your Heart If...